

Daily Derivatives & Market Report

CONTENTS

Page No.	Particulars
2	Market Summary
3	Nifty Futures – Derivatives Snap
4	Bank Nifty Futures – Derivatives Snap
5	Activity in Nifty Options
6	What do Nifty Technical suggest
7	Derivative Analysis
8	Disclaimer

Index Trend Analysis

Pivot(Daily)	Close	S2	S1	Pivot	R1	R2	Daily	Weekly	Monthly
Nifty	11058	10996	11027	11058	11089	11120	Buy	Buy	Neutral
Sensex	36725	36476	36601	36716	36840	36955	Buy	Buy	Neutral
Nifty Futures	11093	11030	11061	11096	11127	11161	Buy	Buy	Neutral
Bank Nifty	27765	27458	27611	27713	27867	27969	Buy	Buy	Neutral
CNX IT	15582	15414	15498	15643	15727	15872	Neutral	Buy	Buy
CNX Midcap	17412	17309	17360	17442	17493	17574	Buy	Neutral	Neutral
CNX Small Cap	6359	6314	6336	6367	6389	6419	Buy	Neutral	Sell

Thursday, March 07, 2019



Market Summary

Domestic Indices	Close	Points	% Chg
SENSEX	36725.4	89.3	0.2
NIFTY	11058.2	5.2	0.1
MIDCAP	14815.8	-50.4	-0.3
SMLCAP	14540.2	-16.5	-0.1
BSEFMC	11578.9	55.0	0.5
AUTO	19426.4	-31.6	-0.2
POWER	1899.0	-5.6	-0.3
REALTY	1830.9	-10.6	-0.6
BSE IT	15165.5	-107.3	-0.7
BANKEX	31092.3	122.8	0.4
OILGAS	14337.0	-96.4	-0.7
METAL	11201.0	-83.1	-0.7

Currency Futures	Close	Pre. Pts	% Chg
27-Mar-19 EUR-INR	79.52	79.83	-0.39
27-Mar-19 USD-INR	70.14	70.45	-0.45
27-Mar-19 GBP-INR	92.33	92.76	-0.47
27-Mar-19 JPY-INR	62.93	63.11	-0.29

Advance/ Decline	Adv	Dec	Un Ch.
NSE	869	937	94
BSE	1312	1358	149

FII/DII Capital Mkt*	Buy	Sell	Net
FII	5349	4212	1138
DII	3112	4037	(925)

^{*}NOTE: - FII AND DII data figure is provisional

Market Commentary

Indian bourses managed to end Thursday's trading session in positive territory, with Sensex and Nifty reclaiming their crucial psychological level of 36,700 and 11,050, respectively. Markets made a positive start, amid reports that the income tax (I-T) department notified the modified norms for startups to enable them to seek 'angel tax' exemption for investments of up to Rs 25 crore, with an aim to encourage budding entrepreneurs. The modified norms will be effective retrospectively from February 19, 2019, when the Department for Promotion of Industry and Internal Trade (DPIIT) relaxed the norms for startups. Trade remained positive for the most part of the session, aided by CARE Ratings' latest report showing that debt quality of Indian companies improved during January-August 2018. CARE Ratings' Debt Quality Index (CDQI) remained positive in the reported period.

On the global front, European markets were trading in red, even though Germany's construction activity expanded for the fourth successive month in February as new orders and employment rose. The survey results from IHS Markit showed that the headline construction Purchasing Managers' Index rose to 54.7 in February from 50.7 in January. The latest reading was the quickest since January 2018. Asian markets ended mostly in red, after the Organization for Economic Cooperation and Development downgraded its growth forecast for Group of 20 nations, saying that trade disputes and economic uncertainty over Brexit would hit world commerce and businesses.

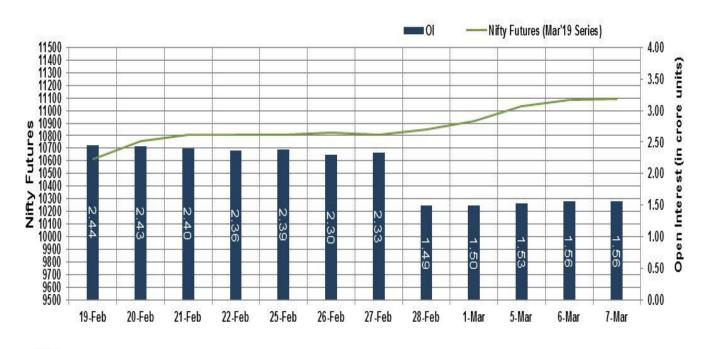
Market Turnover & FII Derivative Data

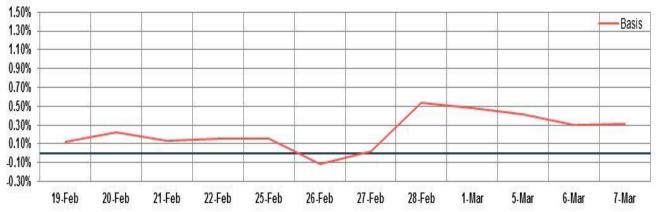
Market TO	Current	Previous	Net%
BSE CASH	2807	3401	(17)
NSE CASH	32865	38821	(15)
NSE FO	1703076	1020987	67

FII Derivatives	Buy	Sell	Net
Ind. Futures	3108	2575	533
Ind. Options	187406	185333	2072
Stk. Futures	10340	10718	(378)
Stk. Options	7259	7342	(84)



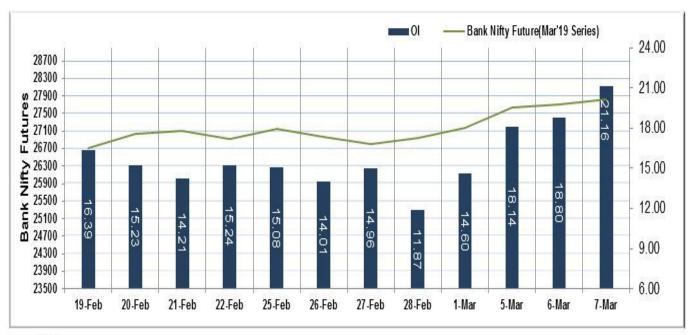
Nifty Futures

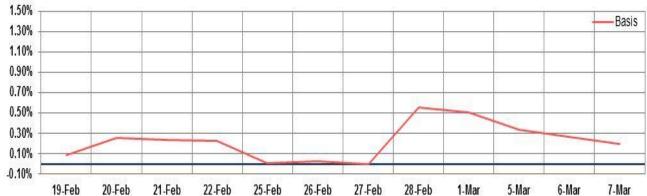






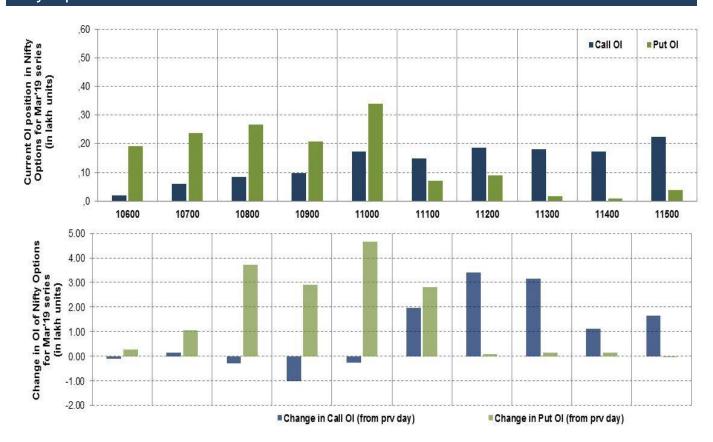
Bank Nifty Futures







Nifty Options



Note – Change in OI of Nifty Options refers to change from previous trading day Source-NSE, SIHL Derivatives Research (Institutional Equities)

- → Among Nifty calls 11,500 SP from the Mar month expiry was the most active call with an addition of 0.16 million in open interest.
- → Among Nifty puts, 11,000 SP from the Mar month expiry was the most active put with an addition of 0.47 million open interests.
- → The maximum OI outstanding for Calls was at 11,500 SP (2.25mn) and that for Puts was at 11,000 SP (3.39mn)



Nifty Technical & Indices Levels



Nifty Cash prices have settled at 11058.2 marginal up by 0.05 percent from the previous close. On the upper side it has resistance of 11100 and 11150 levels, while lower side it has support of 11000 and 10950 levels. Intraday traders should be cautious and take position accordingly.



Fresh Longs ↑ Open Interest ↑ Pr							
Script	Prev. OI	Cur. OI	% Chg. OI	LTP	Price % Chg		
TATACHEM	4,044,750	4,933,500	21.97	588.50	1.40		
NHPC	21,033,000	25,353,000	20.54	24.90	3.32		
ALBK	19,851,000	23,140,000	16.57	53.30	3.80		
TATAELXSI	1,329,600	1,511,200	13.66	965.35	0.99		
Short-Covering ↓ Open Interest	Price						
Script	Prev. OI	Cur. OI	% Chg. Ol	LTP	Price % Chg		
HINDZINC	4,096,000	4,032,000	-1.56	270.80	1.12		
INFRATEL	6,456,000	6,254,000	-3.13	306.30	0.64		
CUMMINSIND	1,304,800	1,253,700	-3.92	745.40	1.18		
NMDC	16,488,000	15,810,000	-4.11	106.05	0.62		
Fresh Shorts ↑ Open Interest ↓ P	rice						
Script	Prev. OI	Cur. OI	% Chg. OI	LTP	Price % Chg		
RELCAPITAL	6,606,000	8,140,500	23.23	188.80	-0.71		
ONGC	24,918,750	30,360,000	21.84	151.90	-2.22		
BIOCON	4,812,300	5,813,100	20.80	613.15	-2.63		
RBLBANK	5,252,400	6,272,400	19.42	622.00	-0.65		
Long Unwinding → Open Interest	Long Unwinding ◆ Open Interest ◆ Price						
Script	Prev. OI	Cur. OI	% Chg. OI	LTP	Price % Chg		
CHENNPETRO	1,387,800	1,344,600	-3.11	255.75	-0.45		
WOCKPHARMA	3,735,900	3,612,600	-3.30	425.50	-1.63		
SUZLON	220,628,000	212,496,000	-3.69	7.00	-11.95		
JUSTDIAL	2,298,800	2,202,200	-4.20	531.20	-1.40		

Disclaimer:

The Information provided by SMS or in newsletter or in any document has been prepared by Shah Investor's Home Ltd (SIHL). The Information provided by SMS or in newsletter does not constitute an offer or solicitation for the purchase or sale of any financial instrument or as an official confirmation of any transaction. The information contained herein is from publicly available data or other sources believed to be reliable, but we do not represent that it is accurate or complete and it should not be relied on as such. SIHL or any of its affiliates/ group companies shall not be in any way responsible for any loss or damage that may arise to any person from any inadvertent error in the information contained in this report or SMS. This Information provided by SMS, reports or in newsletter is provided for assistance only and is not intended to be and must not alone be taken as the basis for an investment decision. The user assumes the entire risk of any use made of this information. Each recipient of this Information provided by SMS, report or in newsletter should make such investigation as it deems necessary to arrive at an independent evaluation of an investment in the securities of companies referred to in this information provided by SMS, report or in newsletter (including the merits and risks involved), and should consult his own advisors to determine the merits and risks of such investment. The investment discussed or views expressed may not be suitable for all investors. This information is strictly confidential and is being furnished to you solely for your information.

The information should not be reproduced or redistributed or passed on directly or indirectly in any form to any other person or published, copied, in whole or in part, for any purpose. The information provided by report or SMS is not directed or intended for distribution to, or use by, any person or entity who is a citizen or resident of or located in any locality, state, country or other jurisdiction, where such distribution, publication, availability or use would be contrary to law, regulation or which would subject SIHL and affiliates/ group companies to any registration or licensing requirements within such jurisdiction. The distribution of this Information provided by SMS or in newsletter in certain jurisdictions may be restricted by law, and persons in whose possession this Information provided by SMS or in newsletter comes, should inform themselves about and observe, any such restrictions. The information given or Information provided by SMS, report or in newsletter is as of the date of the issue date of report or the date on which SMS provided and there can be no assurance that future results or events will be consistent with this information. This information is subject to change without any prior notice. SIHL reserves the right to make modifications and alterations to this statement as may be required from time to time. However, SIHL is under no obligation to update or keep the information current.

Nevertheless, SIHL is committed to providing independent and transparent recommendation to its client and would be happy to provide any information in response to specific client queries. Neither SIHL nor any of its affiliates, group companies, directors, employees, agents or representatives shall be liable for any damages whether direct, indirect, special or consequential including lost revenue or lost profits that may arise from or in connection with the use of the information. Past performance is not necessarily a guide to future performance. The disclosures of interest statements incorporated in the Information provided by SMS, report or in newsletter are provided solely to enhance the transparency and should not be treated as endorsement of the views expressed in the report. The analyst for this report certifies that all of the views expressed in this report accurately reflect his or her personal views about the subject company or companies and its or their securities, and no part of his or her compensation was, is or will be, directly or indirectly related to specific recommendations or views expressed in this report.

About Us:

Shah Investor's Home Ltd (SIHL) is an ISO 9001:2008 Certified financial Services Company established in 1994 at Ahmadabad, Gujarat. Customer satisfaction is guaranteed through our diversified product portfolio, professional management and customer first attitude. SIHL was the first broking house in Gujarat with membership in National Securities Depository Ltd (NSDL) and was the first broking name providing services in NSE F&O in Ahmedabad. Today, SIHL ranks among the top most players in Gujarat in retail stock broking area with 45 branches, 350 franchisee across India and providing service to more than 1.25.000 clients.